



Acetyl Lysine Monoclonal Antibody(10B10)

BYab-01147 IgG Species independent WB;IHC;IF IP Purified Protein The antibody detects endogenous Acetyl Lysine protein. PBS, pH 7.4, containing 0.5%BSA, 0.02% sodium azide as Preservative and 50%
Species independent WB;IHC;IF IP Purified Protein The antibody detects endogenous Acetyl Lysine protein.
WB;IHC;IF IP Purified Protein The antibody detects endogenous Acetyl Lysine protein.
Purified Protein The antibody detects endogenous Acetyl Lysine protein.
The antibody detects endogenous Acetyl Lysine protein.
The antibody detects endogenous Acetyl Lysine protein.
The antibody detects endogenous Acetyl Lysine protein.
PBS, pH 7.4, containing 0.5%BSA, 0.02% sodium azide as Preservative and 50%
Glycerol.
Monoclonal, Mouse
The antibody was affinity-purified from mouse ascites by affinity-chromatography using epitope-specific immunogen.
WB: 1:1000-2000 IHC: 1:200-500 IP 1:100-200. IF 1:50-200
1 mg/ml
≥90%
-20°C/1 year
Acetylation of lysine, like phosphorylation of serine, threonine or tyrosine, is an important reversible modification controlling protein activity. The conserved amino-terminal domains of the four core histones (H2A, H2B, H3, and H4) contain lysines that are acetylated by histone acetyltransferases (HATs) and deacetylated by histone deacetylases (HDACs). Signaling resulting in acetylation/deacetylation of histones, transcription factors, and other proteins affects a diverse array of cellular processes including chromatin structure and gene activity, cell growth, differentiation, and apoptosis. Recent proteomic surveys suggest that acetylation of lysine residues may be a widespread and important form of posttranslational

Nanjing BYabscience technology Co.,Ltd

网址: www.njbybio.com 官方热线: 025-5229-8998 监督电话: 15950492658



国内优质抗体供应商 精准的 WB 检测服务 24H 在线服务,欢迎咨询

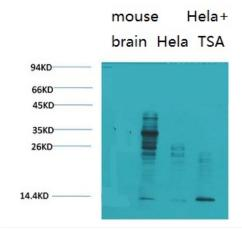


	protein modification that affects thousands of proteins involved in control of cell cycle and metabolism, longevity, actin polymerization, and nuclear transport. The regulation of protein acetylation status is impaired in cancer and polyglutamine diseases, and HDACs have become promising targets for anti-cancer drugs currently in development.
matters needing attention	Avoid repeated freezing and thawing!
Usage suggestions	This product can be used in immunological reaction related experiments. For more information, please consult technical personnel.

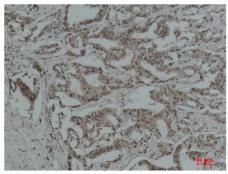




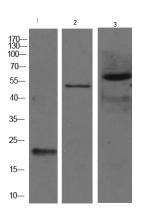
Products Images



Western blot analysis of 1) Mouse Brain Tissue, 2) Hela, 3) Hela+TSA Treated using Acetyl Lysine Monoclonal Antibody.



Immunohistochemical analysis of paraffin-embedded Human Breast Carcinoma using Acetyl Lysine Monoclonal Antibody.



Immunoprecipitate analysis of A431 whole cell lysate (pretreated with Trichostatin A) by Acetyl Lysine Monoclonal Antibody(10B10). Iane1: Histone H3 (Acetyl Lys9) Polyclonal Antibody Primary Antibody was diluted at 1:1000. Iane2:p53 (Acetyl Lys381) Polyclonal Antibody Primary Antibody was diluted at 1:1000. Iane3:NFkB-p65 (Acetyl Lys310) Polyclonal AntibodyPrimary Antibody was diluted at 1:1000. Secondary antibody(catalog#:RS23920 was diluted at 1:10000

Nanjing BYabscience technology Co.,Ltd